

Catalog #:

Type:


Date:

Project: Notes:

3" acrobat LED Pinhole Downlight - Warm Dimming

IC/CP Shallow New Construction Housing

Round or Square / Trimmed or Trimless



Wattage	ССТ	Delivered Lumens	Efficacy		
10W	1850 - 3000K	680lm	68lpw		
15W	1850 - 3000K	945lm	63lpw		
Lumona will yany depending on CCT optic & long option					

will vary depending on CCT, optic & lens option

Description

- Acrobat Air Tight IC/Chicago Pinhole downlight delivers over 900lm through a 2" pinhole with four optical distributions. Delivered lumens are maintained in different ceiling thicknesses.
- Ceiling access needed.

LED Light Engine

Warm dimming LED technology provides the natural sensation of circadian rhythm.

Field Replaceable Dimming Driver

- Power factor > 0.9, 50/60Hz
- · Multiple dimming drivers available
- · Complies with IEEEC62.41 surge protection

Housing

18 gauge galvanized steel housing and junction box with 1/2" trade size knockouts. Includes universal butterfly brackets to accommodate C-Channel, adjustable bar hangers, and EMT. C-Channel is recommended for T-bar ceilings and must be ordered separately. Adjustable wood joist bar hangers are included. Max. ambient temperature: 104°F (40°C)

Ceiling Thickness

- Accommodates ceiling thickness from 1/2" to 1-1/4" (Extended 2" collar available, must specify)
- Delivered lumens are maintained through entire range

Trim Style

- Die-cast aluminum pinhole trim with powder coat finishes, consult factory for custom finishes
- · Trimless mud plate and wood ceiling option available

Accommodates (2) accessories, a media holder is required. Accessories are not compatible when used with lensed trim.

Emergency

Remote inverter operates for 90 minutes with remote test switch available, requires above ceiling access.

- Five (5) year limited warranty
- UL listed to US and Canadian standards for damp locations
- UL listed to US and Canadian standards for wet locations when used with lens
- Meets ASTM E283 standards
 - CCEA approved Chicago rated



Housing Order Matrix (Example: A3-SP10S-WD10-R00)

A3-SP (IC/CP) 10 (10W) S ² (ERP, Universal Dim, -WD (Warm Dim) 10 (Spot) -R (Round) (blank) (Flanged) 00 (blank) (Standard 1-	Installation Type	Wattage	Driver		LED Light Engine	Optic		Aperture	Trim Styl	е	Rev	Extended Collar
15 (15W) Triac/ELV/0-10V 10% 120-277V) 30 (Narrow Flood) -S (Square) TL (Trimless) -2 (Up to 2") L1 ¹ (Lutron Hi-lume [®] 2-Wire 1% 120V) 50 (Flood) WC (Wood Ceiling) WC (Wood Ceiling) L2 ¹ (Lutron Hi-lume [®] 5% 120-277V) 80 (Wide Flood) -5 (Square) WC (Wood Ceiling) L4 ¹ (Lutron Hi-lume [®] 3-Wire 1% 120-277V) 80 (Wide Flood) -4 (Up to 2") EL2 ¹ (eldoLED DALI 1% 120-277V) 80 (Wide Flood) -4 (Up to 2") EL2 ¹ (eldoLED o-10V 1% 120-277V) -4 (Up to 2") -4 (Up to 2") MX ¹ (DMX 1% 120-277V) -4 (Up to 2") -4 (Up to 2") R1 (Remote Ltron Hi-lume [®] 2-Wire 1% 120V) -4 (Up to 2") -4 (Up to 2") SR1 (Remote ERP, Universal Dim, Triac/ELV/0-10V 10% 120-277V) -4 (Up to 2") -4 (Up to 2")	A3-SP (IC/CP)		L1 ¹ L2 ¹ L3 ¹ EL1 ¹ EL2 ¹ DMX ¹ LR1	Triac/ELV/0-10V 10% 120-277V) (Lutron Hi-lume [®] 2-Wire 1% 120V) (Lutron EcoSystem [®] 5% 120-277V) (Lutron Hi-lume [®] Fade-to-Black 1% 120-277V) (Lutron Hi-lume [®] 3-Wire 1% 120-277V) (eldoLED DALI 1% 120-277V) (eldoLED D-10V 1% 120-277V) (DMX 1% 120-277V) (Remote Lutron Hi-lume [®] 2-Wire 1% 120V) (Remote ERP, Universal Dim,		30 50	(Narrow Flood) (Flood)		TL	(Trimless)		(blank) (Standard 1-1/4") -2 (Up to 2")

1. Ceiling access required

2. Forward and reverse phase dimming at 120V only


Trim Order Matrix (Example: A3-3RWH-WH10-NL-00)

Trim	Aperture	Pinhole Finish	Flange Finish	Lens Type	Rev
A3-3	R (Round) S (Square)	WH (White) BL (Black) SA (Satin Aluminum) BZ (Bronze)	(blank) (Trimless / Wood Ceiling) -WH (White) -BL (Black) -SA (Satin Aluminum) -BZ (Bronze)	-NL (No Lens - damp location) -FR (Frosted - wet location) -MP (Solite - wet location) -CL (Clear - wet location)	-00

Accessories (Note: Media holder required)

A3-MHLDR	(Media Holder- required)
A3-HEX	(Hex Louver)
A3-FR	(Frosted Lens)
A3-MP	(Solite Lens)
A3-CL	(Clear Lens)
A3-LS	(Linear Spread Lens)

C-	Channel	Bar	Hangers	



Optics

Emergency



Revised 10/24/18



Accessories

Listing/Warranty

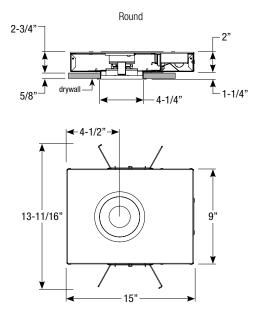
· Patent pending

3" acrobat LED Pinhole Downlight - Warm Dimming

IC/CP Shallow New Construction Housing Round or Square / Trimmed or Trimless

Catalog #:	
Project:	
Notes:	

Housing Dimensions



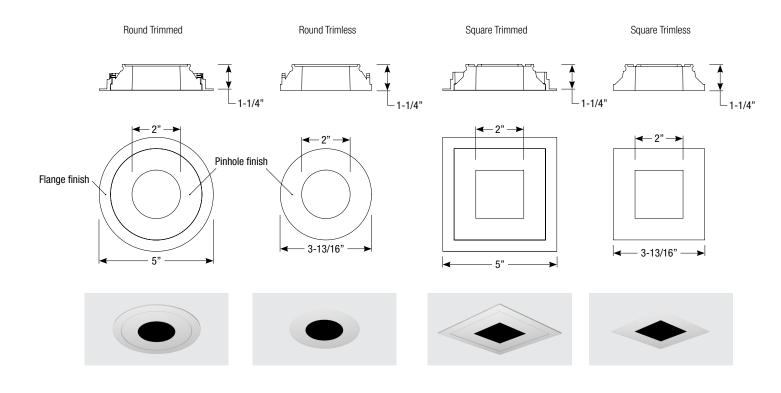
Ceiling Cut-out: 4-3/8" Ø

2-3/4" 5/8" 2" 2" 2" 2" 4-1/4" 1-1/4" 1-1/4" 13-11/16" 9" 9" 15" 15"

Square

Ceiling Cut-out: 4-3/8" x 4-3/8"

Trim Dimensions



Revised 10/24/18



Type: Date: